Designing Nanocrystal Surfaces for Accessing Metamaterials

Katherine Elbert

Christopher B Murray



Murray Group, Department of Chemistry, University of Pennsylvania Contact: kelbert@sas.upenn.edu **Basic Energy Science**

https://youtu.be/Vb3qnG68XX8

For attendees: during review of the presentation, please direct comments to the presenter by using "@KatherineElbert". This will ensure they receive your comments and questions directly.



Introduction

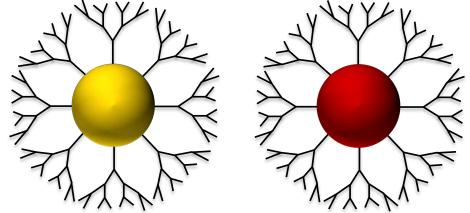
- We think about nanocrystals as building blocks to create materials with unique or advanced properties and applications
- Our material's properties come from a combination of the nanocrystal itself, ligands on the nanocrystal surfaces, and how the nanocrystals are arranged in thin films
- Studying coordination and self-assembly behavior of ligands on nanocrystals for understanding and engineering various properties
- Majority of current research conducted with commercially available ligands
- Design of novel ligands can lead to more targeted function

 A major challenge in accessing metamaterials or advanced materials is phase segregation of the component nanocrystals



Objective

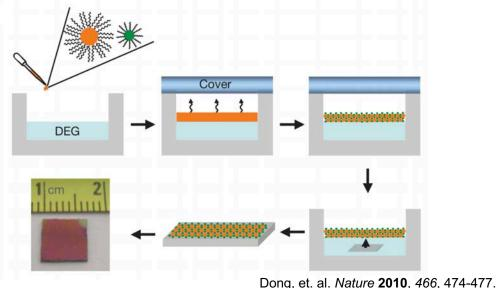
- Design and make our own surface ligands for nanocrystals that target specific properties
- Focus on incorporation of two distinctly different nanocrystals into one thin film
- Ultimate goal of rationally designing materials for their properties, without limits of complimentary nanocrystal size, shape, or composition
- This goal allows for access to materials with applications in catalysis, renewable energy generation and storage, and optics





Methods

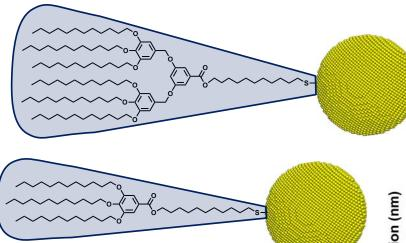
- Design and synthesize surface ligands
- Separately, synthesize nanocrystals
- Graft newly synthesized ligands onto the nanocrystal surfaces
- Assemble nanocrystals into thin films
- Build knowledge of spherical systems first, then expand to other nanocrystal shapes and compositions to develop design rules



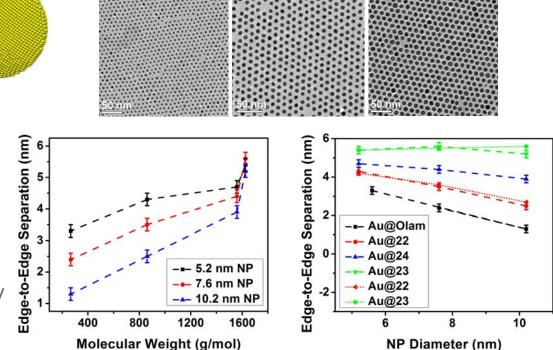


Promising Results Maintaining Interparticle Spacing

Q



- Dendrimers are able to maintain constant distances in between NCs of differing sizes
- This effect is mainly due to the dense packing of the ligands, as cones can fit tightly around spheres




9

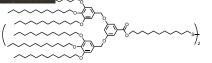


Improving Nanocrystal Shelf Life

- Our dense ligand shell provides a protective layer around the NCs
- Shelf life extended from 2-3 months to over 2 years
- Allows for smarter use of material once made, less waste

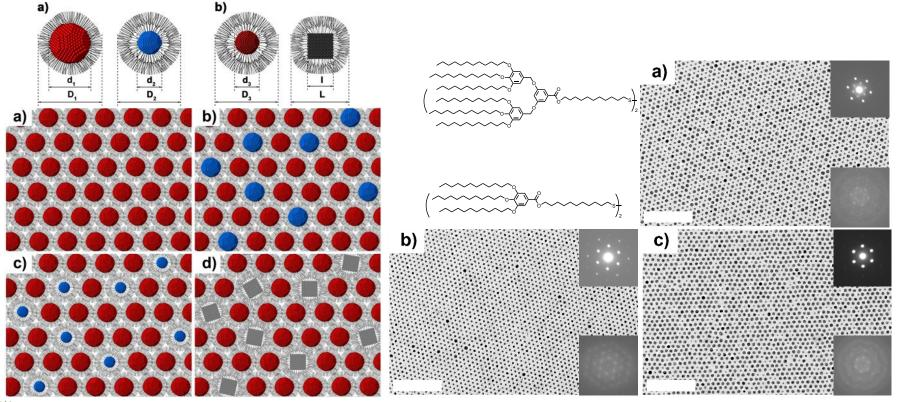






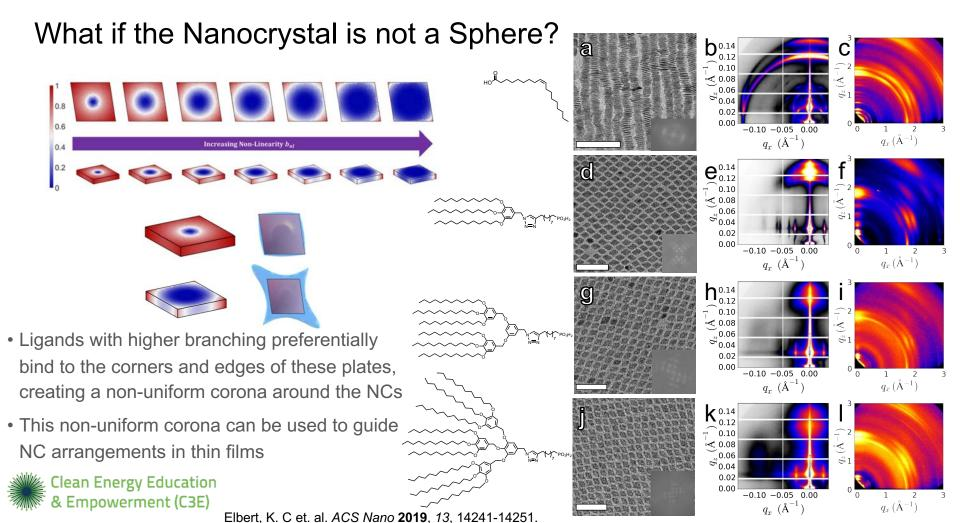
Elbert, K. C et. al. *Langmuir* **2018**, *34*, 13333-13338.

Utilizing the Ligand Shell to Enable Nanocrystal Mixtures




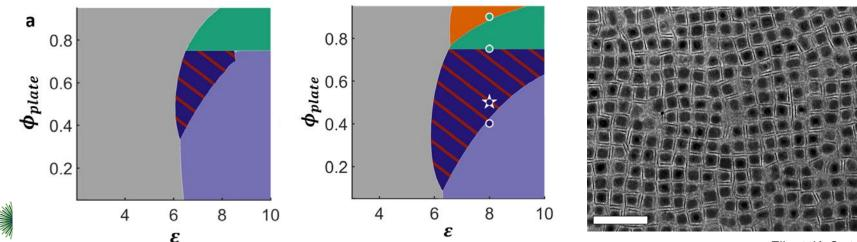
Clean Energy Education & Empowerment (C3E)

Jishkariani, D.*; Elbert, K. C.*; et. al. ACS Nano **2019**, *135*, 5712-5719.



Rational Design of Anisotropic Nanocrystal Assembly






Elbert, K. C et. al. Submitted.

Rational Design of Anisotropic Nanocrystal Assembly


- Applying the design rules we have learned across multiple materials choices
- Maintain crystallinity of the thin film while incorporating different materials
- Change component ratios based on researcher's goals





Conclusions

- Ligand choices for building knowledge for design rules
- Intentional design for targeted assembly
- Fundamental studies towards metamaterials and advanced materials efforts





Future work

- Now that we understand how we can modify the surfaces of nanocrystals to effectively create thin films made of distinct types of nanocrystals, we can take the next step and choose our nanocrystal building blocks to target specific properties
- Expand our experimental knowledge further to enable inverse design of metamaterials
- This work provides a fundamental basis for the development of metamaterials that can be used in a variety of applications



Acknowledgments





